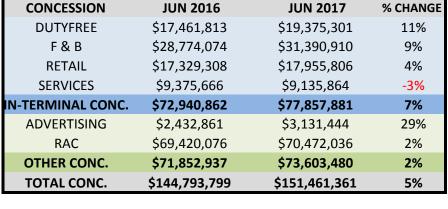
## **CONCESSION GROSS SALES**

### Last Update: 09/11/2017 By Chayot Ing-aram

### **JUN 2017**



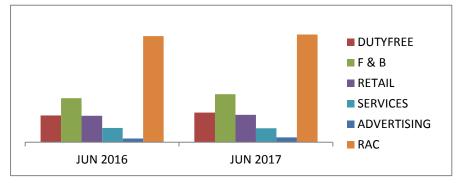


DUTY FREE	JUN 2016	JUN 2017	% CHANGE
T2	\$1,242,999	\$937,840	-25%
T3	\$39,271	\$61,153	56%
T4	\$400,351	\$531,484	33%
T5	\$456,757 DU	TY \$54,140	-88%
T6	\$102,432 FR	EE \$259,242	153%
T7	\$470,366	\$391,776	-17%
TBIT	\$14,749,637	\$17,139,666	16%
TOTAL	\$17,461,813	\$19,375,301	11%

F & B	JUN 2016	JUN 2017	% CHANGE
T1	\$2,995,842	\$3,631,561	21%
T2	\$2,097,506	\$3,168,638	51%
T3	\$2,400,025	\$1,958,437	-18%
T6	\$3,113,930	\$3,719,584	19%
TBIT	\$5,064,758	\$6,075,616	20%
TCM TERM.	\$15,672,062	\$18,553,837	18%
T4	\$4,486,179	\$4,507,540	0.5%
T5	\$4,604,606	\$4,439,406	-4%
T7	\$2,629,722	\$2,699,493	3%
Т8	\$1,381,506	\$1,190,634	-14%
NON-TCM TERM.	\$13,102,012	\$12,837,073	<b>-2</b> %
TOTAL	\$28,774,074	\$31,390,910	9%

RETAIL	JUN 2016	JUN 2017	% CHANGE
T1	\$1,416,079	\$1,155,306	-18%
T2	\$1,288,630	\$1,666,949	29%
T3	\$1,327,209	\$781,966	-41%
T6	\$1,572,760	\$1,614,381	3%
TBIT	\$6,705,985	\$7,351,193	10%
TCM TERM.	\$12,310,663	<b>\$12,569,795</b>	2%
T4	\$1,952,502	\$2,108,345	8%
T5	\$1,320,036	\$1,449,980	10%
Т7	\$1,250,195	\$1,359,930	9%
Т8	\$495,912	\$467,756	-6%
NON-TCM TERM.	\$5,018,645	\$5,386,011	7%
TOTAL	\$17,329,308	\$17,955,806	4%

SERVICES	JUN 2016	JUN 2017	% CHANGE
T1	\$67,157	\$81,542	21%
T2	\$1,463,725	\$1,284,857	-12%
Т3	\$135,391	\$112,714	-17%
T4	\$682,134	\$965,378	42%
T5	\$876,960	\$391,443	-55%
Т6	\$521,800	\$999,339	92%
T7	\$896,002	\$646,548	-28%
Т8	\$40,015	\$42,224	6%
TBIT	\$4,692,482	\$4,611,821	-2%
TOTAL	\$9,375,666	\$9,135,864	-3%



ADVERTISING	JUN 2016	JUN 2017	% CHANGE
T1	\$164,530	\$191,015	16%
T2	\$40,303	\$237,173	488%
Т3	\$271,551	\$372,654	37%
T4	\$412,045	\$520,966	26%
T5	\$318,044	\$140,603	-56%
T6	\$79,360	\$131,558	66%
T7	\$244,767	\$258,429	6%
Т8	\$91,280	\$24,180	-74%
TBIT	\$810,981	\$1,254,865	55%
TOTAL	\$2,432,861	\$3,131,444	29%

RAC	JUN 2016	JUN 2017	% CHANGE
LAX	\$69,420,076	\$70,472,036	2%
TOTAL	\$69,420,076	\$70,472,036	2%

#### **Comments:**

Overall, Concession sales are up 5% (\$6.67MM) YoY. When looking at In-<u>Terminal Concession sales</u> only (excluding Advertising and RAC), sales are up 7% (\$4.92MM) YoY, which is more than the 4% pax growth during the same period.

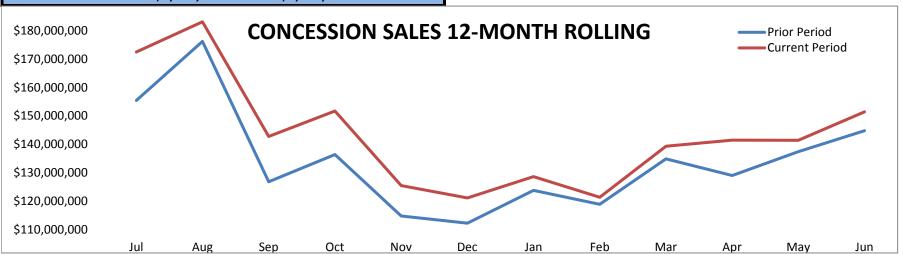
<u>Duty Free</u> sales are up 11% (\$1.91MM). In <u>T2</u>, sales drop from European pax due to stabilization of Euro to USD. Drop in Latina Americans from Aero Mexico, Volaris, due to flight movements as now they are bused to TBIT. In T3, T4 and T6, great performance across all categories due to increased flights as a result of the airline relocation. In **T5**, a decline in sales since international flights are virtually gone, dropping from 10 a week to 1 a week. Work in progress in product assortment changes. In **T7**, a decline in sales coming from Food, Cosmetics and Fragrance. In **TBIT**, a good growth in sales benefiting from overall airline relocation movement, positivie trends on sales, transactions, spend.

F&B overall sales are up 9% (\$2.62MM). Sales in TCM terminals (1, 2, 3, **6, TBIT)** are up 18% (\$2.88MM), while enplanement in these terminals are up by 11%. Sales in Non-TCM terminals (4, 5, 7, 8) are up down 2% (\$265K), while enplanement in these terminals are down 5%.

**Retail** overall sales are up 4% (\$626K). **TCM terminals** sales grew by 2% (\$259K), while sales in **Non-TCM terminals** grew by 7% (\$367K). Sales from **Services** are down 3% (\$240K) YoY.

Advertising sales are up 29% (\$699K) due to huge increases in T2, T3, T4, T6, and TBIT.

Lastly, sales from **RAC** are up by 2% (\$1.05MM) YoY.

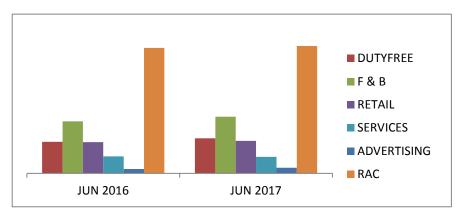


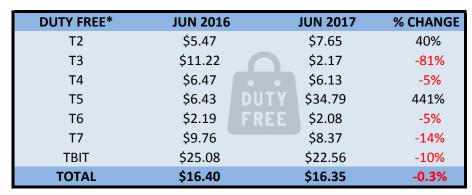
# **CONCESSION GROSS SALES PER ENPLANEMENT**

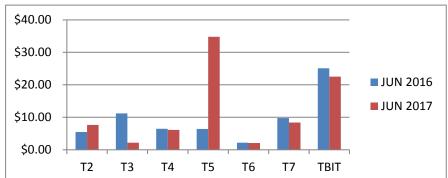
## Last Update: 09/11/2017 By Chayot Ing-aram

# **JUN 2017**

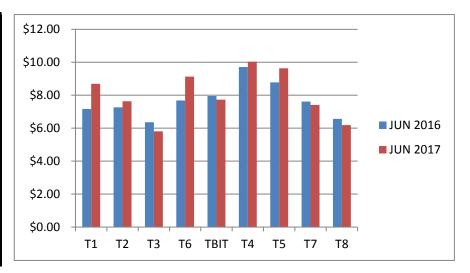
CONCESSION	JUN 2016	JUN 2017	% CHANGE
DUTYFREE*	\$16.40	\$16.35	-0.3%
F & B	\$7.84	\$8.20	4%
RETAIL	\$4.72	\$4.69	-1%
SERVICES	\$2.56	\$2.39	-7%
IN-TERMINAL CONC.	\$19.89	\$20.33	2%
ADVERTISING	\$0.66	\$0.82	23%
RAC	\$18.93	\$18.40	-3%
OTHER CONC.	\$19.59	\$19.22	-2%
TOTAL CONC.	\$39.48	\$39.55	0.2%



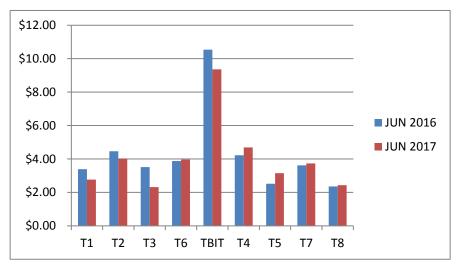




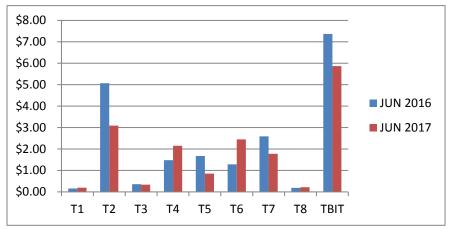
F & B	JUN 2016	JUN 2017	% CHANGE
T1	\$7.16	\$8.69	21%
T2	\$7.27	\$7.63	5%
T3	\$6.36	\$5.81	-9%
Т6	\$7.68	\$9.13	19%
TBIT	\$7.96	\$7.74	-3%
TCM TERM.	\$7.37	\$7.85	7%
T4	\$9.71	\$10.03	3%
T5	\$8.78	\$9.64	10%
T7	\$7.61	\$7.41	-3%
Т8	\$6.57	\$6.19	-6%
NON-TCM TERM.	\$8.50	\$8.75	3%
TOTAL	\$7.84	\$8.20	4%



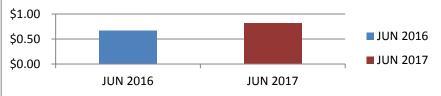
RETAIL	JUN 2016	JUN 2017	% CHANGE
T1	\$3.39	\$2.77	-18%
T2	\$4.46	\$4.02	-10%
Т3	\$3.52	\$2.32	-34%
Т6	\$3.88	\$3.96	2%
TBIT	\$10.54	\$9.36	-11%
TCM TERM.	\$5.79	\$5.32	-8%
T4	\$4.23	\$4.69	11%
T5	\$2.52	\$3.15	25%
T7	\$3.62	\$3.73	3%
T8	\$2.36	\$2.43	3%
NON-TCM TERM.	\$11.24	\$12.24	9%
TOTAL	\$4.72	\$4.69	-1%



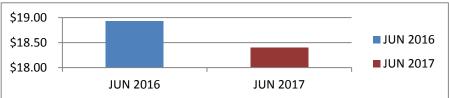
SERVICES	JUN 2016	JUN 2017	% CHANGE
T1	\$0.16	\$0.20	22%
T2	\$5.07	\$3.10	-39%
T3	\$0.36	\$0.33	-7%
T4	\$1.48	\$2.15	45%
T5	\$1.67	\$0.85	-49%
T6	\$1.29	\$2.45	91%
T7	\$2.59	\$1.78	-32%
T8	\$0.19	\$0.22	15%
TBIT	\$7.37	\$5.87	-20%
TOTAL	\$2.56	\$2.39	<b>-7</b> %











<sup>\*</sup> Duty Free Sales per Enplanement (SPE) is based on international enplaned pax only. Everything else uses all enplaned pax.