





Airports Development

Executive Management

Program Status Report

July 31, 2011





TABLE OF CONTENTS

Project Status	3
Work in Progress	31
Schedule	40
Financial	48
OCIP	73
MWBE/DBE	



ELEMENT OVERVIEW

Purpose

This report is a tool to provide status of the Capital Projects for the Airports Development Group. The report presents status per project followed by the Master Program Schedule, a Financial section with Budget, Cash Flow and Change Orders, OCIP, MWBE/DBE, and a section listing Projects in Definition.

Airside Element

The Airside Element consists of multiple projects necessary for accommodating the movement of large aircraft between the north and south runways; reconfiguring traffic movement to accommodate the Tom Bradley International Terminal (TBIT) expansion and modernization program; and provide airfield improvements as required by Airfield Operations, the Federal Aviation Administration and other Federal and State regulatory agencies.

Bradley West Element

The Bradley West Element provides for certain improvements identified in the approved LAX Master Plan, specifically related to development of new aircraft gates at the Tom Bradley International Terminal. The new gates will support the airport's ability to effectively and efficiently accommodate new large aircraft, such as the Airbus A380, Boeing 747 and Boeing 747-8. In addition, the project calls for substantial improvements related to the concourses and central core area of the Tom Bradley International Terminal, including:

- construction of new north and south concourses at the terminal, west of the existing concourses, which would be removed;
- construction of eight aircraft gates and associated loading bridges and apron areas, along the west side of the new terminal concourses:
- relocation and consolidation of existing aircraft gates along the east side of the Tom Bradley Terminal;
- renovation and enlargement of the existing U.S. Customs and Border Protection areas within the central core of the terminal; and
- construction of the secure passenger corridors between Terminals 3 and 4, and the Bradley Terminal.



ELEMENT OVERVIEW - Continued

Central Utility Plant (CUP) Replacement Element

The CUP Replacement Element includes replacing the existing CUP, constructed in 1961, and the co-generation facility, brought into service in 1985, which are considered obsolete and inefficient relative to present-day technology, the distribution network between the CUP and the terminals, and various mechanical/electrical infrastructure improvements within the terminals.

Utilities and Infrastructure Element

These capital improvement projects are critical utility and infrastructure elements that support Terminal and Airport operations within the Central Terminal Area (CTA). Current construction projects include the In-Line Baggage Screening System program consisting of the construction of fully integrated Transportation Security Administration (TSA) screening equipment in Terminal 3 and removal of lobby machines, plus, the IT Fiber Loop Backbone project which will provide new connectivity between all Terminals and the Telecommunication Building.

Landside Element

The Landside Element undertakes capital projects designed to provide for the efficient and effective movement of people through the airport; and to provide convenient parking for individuals using the airport. Landside projects are typically related to parking lots, public transportation, train stations, tank farms, warehouse and cargo areas and access roads and perimeter fencing.

Residential / Soundproofing Element

LAWA has implemented a voluntary Airport Residential Soundproofing Program (RSP) for aircraft noise impacted areas in the City of Los Angeles. This program is for impacted homes adjacent to the Los Angeles International Airport (LAX) and Van Nuys (VNY).



ELEMENT OVERVIEW - Continued

Terminals Element

Most of LAX's Terminals have been serving their purpose without major renovations or modernization efforts over the years. As needs change, the Terminal spaces and structures need repairs, upgrades, modernization, and standardization to satisfy these changing demands. From modernizing elevators and escalators with standardized devices to updating fire/life safety systems, the Terminals Element is focused on implementing these necessary improvements.

Work in Progress

This section lists the projects that are in various stages of pre-development. Typically, these projects represent efforts for which LAWA has committed funding for the design; not the construction. A project in this category will experience variability as the design is refined. If approved, projects in Work in Progress will be moved into the appropriate execution element. If not approved, projects will be dropped from this report.



AIRSIDE ELEMENT - Construction Support Facilities (M209A)

Project Description

The project includes the construction of a new aircraft parking ramp/block, new emergency exits for American Airlines Maintenance Hangar, airfield security fencing, building modifications, and other miscellaneous construction activities as may be required.

Planning and Programming Status

Project Definition is complete.

Design Progress

Design is 100% complete.

Construction Progress

First construction contract awarded to Griffith Construction on April 21, 2009.

Notice to Proceed issued June 29, 2009.

Construction continues at 98% complete. Investigation of electrical vaults for the replacement of FAA fiber optic line work is in progress.

Budget Status

This project is anticipated to complete on budget.

Schedule Status

Contract has been extended to May 24, 2012 for future work requirements.

<u>Issues</u>



AIRSIDE ELEMENT - Crossfield Taxiway Project (M101A)

Project Description

The project entails the construction of a 3,437-foot-long by 100-foot-wide taxiway that connects Taxiway 'B' on the south and Taxiway 'E' on the north. To facilitate this construction, there will be removal of existing deteriorated concrete pavement and the removal of asphalt pavement replaced with Portland Cement Concrete (PCC) and asphalt concrete pavement. This project also constructs a new parallel service road and a replacement apron for Remain Overnight (RON) and the following facilities:

- * Realignment of World Way West and two bridges over the road; one for aircraft crossing as a part of taxiway C13 and the other for vehicular traffic;
- * Taxiway centerline electrical, lighting and signage;
- * Pavement markings, including centerline, edge striping and edge reflectors; and
- * Installation of redesigned drainage and modifications to existing utilities.

Planning and Programming Status

Project Definition is complete.

Design Progress

Design is 100% complete.

Construction Progress

Construction is 100% complete.

Budget Status

The project reconciliation is underway; and the project is expected to close under budget.

Schedule Status

The project close-out is anticipated in September 2011.

<u>Issues</u>

None.



AIRSIDE ELEMENT - LAX Aircraft Rescue and Fire Fighting Facility (M107A)

Project Description

The new Aircraft Rescue and Fire Fighting Facility (ARFF) is proposed to be constructed as a replacement for the existing Fire Station No. 80. This new facility will be located on World Way West just west of Remain Over Night (RON) aircraft aprons situated relative to the mid-points of the outmost runways (Runway 6L/24R on the north and Runway 7R/25L on the south). The proposed ARFF would provide approximately 27,500 square feet of administrative office area and station living quarters within a 2-story structure, six bays for emergency vehicles along with a service bay, storage area for various emergency response equipments, and briefing and training rooms.

Planning and Programming Status

Project Definition is complete.

Design Progress

Design is 100% complete.

Construction Progress

Construction is 100% complete.

Budget Status

The project reconciliation is underway.

Schedule Status

The project close-out is anticipated in September 2011.

<u>Issues</u>

None.



AIRSIDE ELEMENT - Bradley West - Aprons (M205A)

Project Description

The Bradley West Aprons project contains an East and West component. The Bradley West Aprons project consists of approximately 34,000 square yards of pavement and associated drainage covering the aprons on the west side of the north and south Concourses as well as the apron west of the Core. This apron construction includes all grading, utilities, airfield signage and lighting; construction of LADWP power and communication ductbanks; and the LAWA power and communication ductbanks.

The Bradley East Aprons project entails construction of approximately 121,000 square yards of pavement and associated drainage from the edge of the new Concourses to the edge of Taxilanes C10/D10. It includes all grading, drainage, utilities, airfield signage and lighting; construction of LADWP power and communication ductbanks; and the LAWA power and communication ductbanks.

Planning and Programming Status

Project Definition is complete.

Design Progress

West Aprons awarded design is 100% complete.

East Aprons 60% design was received in June 2011.

Construction Progress

The Bradley West Gates and Core - West Aprons:

Walsh-Austin JV construction of the BW West Aprons started June 2010 and is scheduled to complete in July 2012.

East Aprons -

The Board approved a contract amendment to include this scope in the Walsh-Austin Joint Venture contract in June 2011. The amendment was approved by City Council in July 2011.

Budget Status

This project is tracking on budget.

Schedule Status

This project progressing on schedule.

Issues



AIRSIDE ELEMENT - Taxilane 'S' (M204A)

Project Description

This project undertakes the relocation of certain ancillary and support facilities; and constructs a 3,785-foot long Taxilane to connect Taxiway 'B' on the south and Taxiway 'E' on the north. Taxilane 'S' will be constructed as part of a 400 foot wide Portland Cement Concrete (PCC) paved strip which will be the first part of the future Dual Taxilane / Taxiway System between the proposed Midfield Satellite Concourse and the Tom Bradley International Terminal. The centerline is located 242 feet west of the existing Taxiway 'Q' centerline. A 169-foot-Object Free Area (OFA) will be provided on the east side of the Taxilane 'S' centerline in accordance with the FAA approved Airport Layout Plan (ALP). This construction also includes the relocation of fuel lines and other utilities, all grading, airfield signage and lighting, construction of LADWP power and communication ductbanks; and the LAWA power and communication ductbanks. Additionally, Taxiway D will be extended approximately 1,000 feet west from Taxiway Q.

The project also includes the construction of approximately 60,000 square yards of pavement and associated drainage covering the aprons on the west side of the north and south Concourses as well as the apron west of the Bradley Core. This apron construction includes all grading, utilities and airfield signage; construction of LADWP power and ductbanks; and the LAWA power and communications ductbanks.

Planning and Programming Status

Project Definition is complete.

Design Progress

Design is 100% complete.

Construction Progress

Construction contract awarded to Flatiron West, Inc. (FWI) on December 7, 2009; and Notice to Proceed for the project was issued on March 1, 2010.

The majority of the concrete paving in Taxilane S area is complete. The contractor has completed the PCC for the west portion of Taxiway D.

Construction is 54% complete for Package 1 and 2.

Construction NTP for Package 2 (Aprons) was issued on May 23, 2011.

Budget Status

There may be a need to replenish the contract contingency to help offset some unforeseen changes resulting from the Concourse Construction Package and Crossfield Taxiway project.



AIRSIDE ELEMENT - Taxilane 'S' (M204A) - Continued

Schedule Status

Taxiway 'D' is anticipated to open in August 2011. Taxilane 'S' is anticipated to open at the end of September 2011.

<u>Issues</u>

* The design of the Package 2 storm drain line interferes with the recently installed LADWP duct banks and must be rerouted. The rerouted storm drain line now encroaches into the Taxilane S safety area. The redesign will delay the planned opening date of Taxilane S by approximately a month. This delay is reflected in the adjusted schedule.



AIRSIDE ELEMENT - Taxilane 'T' (M306A)

Project Description

The project consists of the construction of a 3,166-foot long Taxilane to connect Taxiway 'C' on the south and Taxiway 'D' on the north. Taxilane 'T' will be constructed as part of a 300 ft. wide Portland Cement Concrete (PCC) paved strip which will be the second part of the future Dual Taxilane / Taxiway System replacing existing Taxiways 'Q' and 'S', west of reconfigured Tom Bradley International Terminal (TBIT). The Taxilane 'T' centerline is located 818 feet west of the existing Taxiway 'Q' centerline. A 169-foot-Object Free Area (OFA) will be provided on the west side of the Taxilane 'T' centerline in accordance with the FAA approved Airport Layout Plan (ALP). This construction also includes the Taxilane "T" Service Road, the relocation of fuel lines and other utilities, all grading, airfield signage and lighting, construction of LADWP power ductbanks; and the LAWA power and communication ductbanks. This Scope of work also includes associated projects which consist of the Demo American Airlines (AA) Low Bay Hangar, Relocate and Demo H2O Deluge System, Demo Existing Sky Chef airline catering facility, Partial Demo American Airlines (AA) (former TWA) Hangar, an Emission Reduction Credit and Site Restoration of Southwest Apron Remain Overnight (RON) parking area.

Planning and Programming Status

Project Definition is complete.

Design Progress

1 - Taxilane T:

The design contract for Taxilane T was awarded to Kimley Horn & Associates on November 15, 2010.

- * Task Order 1 (Taxilane T) was approved on February 22, 2011. Anticipating 60% design submission by early August 2011.
- * Task Order 3 (Low Bay Site Restoration) is pending final approval. Design is being coordinated with American Airlines.
- 2 Demo AA Low Bay Hangar and Deluge System:

The 100% design of the Demo AA Low Bay Hangar and Deluge System was completed by AECOM, Inc. and received on June 27, 2011. The Request for Bid (RFB) is being prepared and is forecasted to advertise in August 2011.

3 - Southwest Apron Remain Overnight (RON) Parking Area:

The design for the Southwest Apron Remain Overnight (RON) parking area was awarded to Post, Buckley, Schuh & Jernigan, Inc. (PBS&J) in September 2010. The 100% design submittal was received in June 2011.

Construction Progress

No construction contracts awarded.

Budget Status

This project is tracking on budget.



AIRSIDE ELEMENT - Taxilane 'T' (M306A) - Continued

Schedule Status

1 - Taxilane T:

Kimley-Horn and Associates has proceeded with the design of the Taxilane T and Low Bay Site Restoration.

Issues

- 1 Taxilane T:
- * Delayed site access availability of Sky Chef and American Airlines Leaseholds may impact project schedule.
- 2 Demo AA Low Bay Hangar and Deluge System:
- * Delayed site access availability of Sky Chef and American Airlines Leaseholds may impact project schedule.
- 3 Southwest Apron Remain Overnight (RON) Parking Area:
- * Deletion of the construction of the North position will require some design revisions that may impact schedule and cost.
- * Right of Entry agreement is being drafted for construction within Southern California Edison Easement.
- * The Federal Environmental Assessment (EA) may impact project schedule.



AIRSIDE ELEMENT - Demolition of Existing Concourses (M210A)

Project Description

Upon completion of the new Bradley West Concourses, this project includes demolition of the existing concourses with the exception of Gate 123, demolition of any existing utilities and restores the site to an appropriate state for Apron construction.

The Bradley East Aprons project entails construction of approximately 121,000 square yards of pavement and associated drainage from the edge of the new Concourses to the edge of Taxilanes C10/D10. It includes all grading, drainage, utilities, airfield signage and lighting; construction of LADWP power and communication ductbanks; and the LAWA power and communication ductbanks.

(The East Aprons Scope has been transferred from M205A - M210A, following the June 20,2011 BOAC report in which the scope was added to the WAJV Contract DA-4337)

Planning and Programming Status

Project Definition is complete.

Design Progress

The concourse demolition design is being done in conjunction with the East Aprons design package.

Construction Progress

The concourse demolition scope is a part of the Walsh-Austin Joint Venture construction contract; but the package has not yet been bid out.

Budget Status

This project is tracking on budget.

Schedule Status

This project is progressing on schedule.

Issues



AIRSIDE ELEMENT - Pavement Management Program - VNY Taxilane A2 Rehabilitation and RSA Improvements (A010A)

Project Description

This project will rehabilitate the existing asphalt concrete pavement for Taxilane A2 and construct a dual taxilane, among other improvements. Additionally, this project will improve airfield lighting and signage for Taxilane A2 and improvements on Runway Safety Area (RSA) for Runway 16L/34R.

Planning and Programming Status

Project Definition is complete.

Design Progress

Design is 100% complete.

Construction Progress

Construction is 100% complete.

Budget Status

The project completed under budget.

Schedule Status

The project close-out is anticipated in September 2011.

<u>Issues</u>

None.



BRADLEY WEST ELEMENT - Bradley West Gates (M201A)

Project Description

The project consists of the construction of new double-loaded North and South Concourses at Tom Bradley International Terminal (TBIT). The configuration of the concourses will be based upon the approved aircraft parking layout consisting of nine (9) A380 gates and five (5) Airplane Design Group (ADG) V gates and three (3) narrow-body gates. In addition, the work will consist of constructing approximately 540,000 sq ft of space for passenger services (concessions, toilets etc.), building systems (mech/elect/plumbing), building maintenance, airline operations, retail/food service concessions, concessions storage areas, back of house secured circulation space and airline lounges. The project will also include Building Systems (pedestrian transportation systems, HVAC, electrical and plumbing, drainage, lighting), Telephone System, Life Safety Systems (PA and smoke/fire detection, alarm and sprinkler) and Terminal Systems such as Electronic Visual Information Display System (EVIDS), baggage conveyance, building management systems, access control, intrusion alarm, etc.

Planning and Programming Status

Project Definition is complete.

Design Progress

Design is 95% complete.

Construction Progress

Enclosure and MEP (Mechanical, Electrical & Plumbing) work on North Concourse continues.

North Concourse Restrooms and Mechanical Rooms Build Out ongoing

Structural Steel installation at pier #130 continues

Roof Metal Decking on South Concourse continues.

South Concourse Slab on Grade / Slab on Metal Deck Pours continue.

Architectural shear wall pours at Gates 152, 154, 151 and 153 are ongoing.

Steel Erection in South Area 4 has started.

Budget Status

Component Guaranteed Maximum Price 01 through 14 have been approved by the Board.

Buy out is 83% complete, inclusive of Amendment 2.

Amendment 2 was issued increasing the upper limit of the contract by \$76,000,000 to fund the East Aprons.



BRADLEY WEST ELEMENT - Bradley West Gates (M201A) - Continued

Schedule Status

Gates 134 Substantial Completion

Target Date: 08/01/12 Forecast Date: Forecast Date: 10/25/12

West Gates Substantial Completion

Target Date: 12/12/12 Forecast Date: 1/25/13

East Gates Substantial Completion

Target Date: 10/19/13 Forecast Date: 11/26/13

Issues

* The schedule status shown above is based on the initial Bradley West recovery schedule, and WAJV's April 2011 schedule submittal. Forecast completion dates will be adjusted once the schedule "reset" process (described below) is complete.

* A joint effort between LAWA/ADG and WAJV is underway to update the Bradley West program master schedule to incorporate all changes through May 1, 2011, as well as update the schedule with the latest planned approach for project execution. This schedule "reset" process will be done in 4 phases: 1) Structural Phase; 2) Enclosure Phase; 3) MEP & Interiors Phase; and 4) the Testing & Commissioning Phase. At this time, the structural component of the schedule is complete, and negotiations are underway with sub-contractors to buy the schedule.



BRADLEY WEST ELEMENT - Bradley West Core Improvements (M203A)

Project Description

This project will provide improvements to the Federal Inspection Service (FIS) facilities in Tom Bradley International Terminal (TBIT) and allow for the development of new 693,000 sf improved departure level (post security) passenger amenities, including new restrooms, concessions, airline lounges, and administrative offices within TBIT's existing north and south concourses; renovates, improves and enlarges the space used by the FIS and the Customs and Border Patrol (CBP); constructs secure/sterile passenger corridors between TBIT and Terminals 3 and 4; and renovates and improves existing facilities throughout TBIT including re configuration of the security screening checkpoint. Also included is the Integrated Environmental Media System (IEMS); which employs cutting edge technology to create an iconic passenger experience.

Planning and Programming Status

Project Definition is complete.

Design Progress

Design is 85% complete.

Construction Progress

Core Steel Erection ongoing in Sections C1 and D1.

Core Basement Wall pours continue

Section A Slab on Metal Deck Pours have commenced.

Budget Status

This project is anticipated to complete on budget (inclusive of contingency reserves).

Component Guaranteed Maximum Price 01 through 15 have been approved by the board.

Buy out is 56% complete, inclusive of Amendment 1.

Amendment 1 was issued to add \$38,400,000 to the contract to fund the IEMS system.

Schedule Status

Milestone #3 – New Core Construction Completion

Target Date: 12/12/12 Forecast Date: 1/18/13*

^{**}Current forecast date includes the results of recovery planning efforts.



BRADLEY WEST ELEMENT - Bradley West Core Improvements (M203A) - Continued

<u>Issues</u>

- * The schedule status shown above is based on the initial Bradley West recovery schedule. Forecast completion dates will be adjusted once the schedule "reset" process (described below) is complete.
- * A joint effort between LAWA/ADG and WAJV is underway to update the Bradley West program master schedule to incorporate all changes through May 1, 2011, as well as update the schedule with the latest planned approach for project execution. This schedule "reset" process will be done in 4 phases: 1) Structural Phase; 2) Enclosure Phase; 3) MEP & Interiors Phase; and 4) the Testing & Commissioning Phase. At this time, the structural component of the schedule is complete, and negotiations are underway with sub-contractors.



BRADLEY WEST ELEMENT - Construction Traffic Mitigations (M203B)

Project Description

The general scope of work involves improving roadway capacity at the two intersections identified by the Bradley West Project Environmental Impact Report as being affected by the Bradley West construction activities and enhancing safety at the future construction contractor parking area.

Planning and Programming Status

Project Definition is complete.

Design Progress

Design is 100% complete.

Construction Progress

BOAC awarded construction contract DA-4478 to Griffith Company on June 28, 2010.

Administrative Notice to Proceed (NTP) was issued on July 29, 2010 and construction NTP issued September 7, 2010.

Overall construction is approximately 98% complete.

The widening for all three phases has been completed.

Budget Status

This project is tracking on budget.

Schedule Status

The overall project is on schedule to be complete in August 2011.

<u>Issues</u>

The contractor is working with the City of Los Angeles to complete the electrical permit work and traffic signal work at the Bradley West Drive Parking Lot.



BRADLEY WEST ELEMENT - Art In Public Places (M308A)

Project Description

The program, part of the City of Los Angeles commitment to the community, commissions local artists to produce original artwork for public places. The City passed a law in 1989 allocating one percent of all capital improvement costs to commission art in public places. The Department of Cultural Affairs administers this program through its Public Art Division, aiming to utilize this one percent to contribute enduring, contemporary art experiences to public facilities in the City.

Planning and Programming Status

Proposals from six nominated Los Angeles-based artists have been received and are being reviewed by the Art Oversight Committee (AOC).

Design Progress

No design contract awarded.

Construction Progress

No construction contract awarded.

Budget Status

This project is tracking to the budget.

Schedule Status

This project is anticipated to complete on schedule.

<u>Issues</u>



CUP REPLACEMENT ELEMENT - Central Utility Plant (C001A)

Project Description

The project provides a replacement Central Utility Plant (CUP) to supply heating hot-water and chilled water to the Central Terminal Area (CTA); the required chillers, pumps, generators, boilers and piping to produce and distribute the hot and cold water; and gas turbine driven generators with heat recovery steam generators (co-generation). The project also includes:

Temporary Power and Associated Relocations Project (TPAR): Construction of a new substation to feed power to the existing CUP and installation of replacement switchgear to allow demolition of the CUP Maintenance Shop Building.

Utility Distribution System: This project includes interconnection to existing piping as well as providing completely new services to Bradley West and the existing terminals and the replacement or bypassing of some existing piping.

Demolition: Demolition of the existing CUP, cooling towers, an electrical substation and existing maintenance buildings located at the footprint of the new CUP.

Pump Room upgrades: Pump Rooms in each terminal will be renovated with new chilled and hot water system equipment: Pumps, controls, heat exchangers, variable frequency drives, MCCs, and controls replacing existing equipment of original vintage.

Facility Management and Control System (FMCS): FMCS to be located in the control room and related control equipment to be furnished for installation in the mechanical rooms of the terminals.

Planning and Programming Status

Project Definition is complete.

Design Progress

The CUP design builder, Clark/McCarthy (CMJV) completed the 30% design submittal for the Maintenance/Cooling Tower in early July 2011; and the CUP Architectural/Structuctural/Foundation design.

CMJV is scheduled to submit the CUP Process Design 60% and the Cooling Tower and Maintenace Shop submittal in August and September 2011 respectively.

The demolition permit for existing structures was issued in July 2011 and the permit for the CUP Building is forecast for August 2011.

The distribution piping package was submitted to LAWA in July 2011 for review of the proposed adjustments to the concept.



CUP REPLACEMENT ELEMENT - Central Utility Plant (C001A) - Continued

Construction Progress

Clark/McCarthy (CMJV) has completed the majority of the initial survey and potholing work and is now performing supplemental potholing as indicated by the results found in their initial activities.

Construction mobilization began June 2011. Trailers were mobilized onsite, decking was installed and CMJV staff moved into the new trailer site.

Work on the storage tank removal began late June 2011 with installation of fencing, storm water pollution prevention protection measures, pavement removal, and excavation. Currently the tanks have been uncovered; however removal is delayed while CMJV works with LAWA on disposition of contaminated soils (fuel oil).

The Temporary Interim Maintenance Building (T-IMB) is placed in Parking Structure P2B and utilities are connected. LAWA has determined that the T-IMB can replace the Interim Maintenance Building (IMB) that was scoped as part of CMJV's contract; and is processing a change order to that contract to remove the IMB scope.

Budget Status

This project is tracking to budget.

Schedule Status

CMJV's baseline schedule was approved in July 2011 and their first update is due in early August 2011.

The project is currently behind schedule due to unforeseen conditions. CMJV and LAWA are discussing mitigation measures and recovery schedules.

Issues

Potholing activity has uncovered unforeseen/undocumented utilities in the Central Terminal Area (CTA) which are being incorporated into the design of the new distribution piping system and will potentially delay the project.

The soil removal for the underground storage tank removal at the CUP site (North Centerway) has uncovered fuel oil contaminents which could potentially pose schedule impact. Soil testing is being expedited and has delayed tank removal.

A number of design issues were resolved with DWP; however, changes to CMJV scope were required as a result.



UTILITIES & INFRASTRUCTURE ELEMENT - Airport Response Coordination Center (ARCC) (U009A)

Project Description

This project will provide a centralized response coordination center on the 4th floor of the existing Badging Building located at 7333 World Way West at Los Angeles International Airport (LAX). The project will improve efficiency and communication for day to day operations and response to incidents by collocating various shared operational functionalities into one consolidated location. The new Airport Response Coordination Center will co-locate Airfield Operations, Terminal Operations, Construction and Maintenance, non-emergency Airport Police functions, and traffic management staff into a joint use facility. This new office environment, will utilize information technology for audio, video, CCTV, voice, network, Cable TV connections, PCs, and associated video wall and peripherals to improve situational awareness and communication among various Divisions and staff at LAX.

Planning and Programming Status

Project Definition is complete.

Design Progress

Design is 100% complete.

Construction Progress

The construction contract was awarded to Technion Contractors, Inc. (TCI) on May 17, 2010 and the Notice to Proceed for construction was issued to TCI on June 14, 2010.

The ARCC went operational on December 15, 2010; and all LADBS building permits have been signed-off and finalized. LAWA has executed the Final Change Order; and the Final Pay Request and "Notification of Acceptance of Contract" are being processed and finalized.

Budget Status

This project is tracking on budget.

Schedule Status

This project was substantially completed and the ARCC began live operations on December 15, 2010.

Final contract acceptance is being processed and finalized; and the project close-out is anticipated for September 2011.

<u>Issues</u>



LANDSIDE ELEMENT - Second Level Roadway Expansion Joint and Deck Repairs (L008A)

Project Description

This project provides for the repair and replacement of aging structural expansion joints on the second-level roadway in the Central Terminal Area (CTA). An expansion joint is an assembly designed to safely absorb the heat-induced expansion and contraction of adjoining concrete slabs. Specifically, this project will replace and repair joints and deck frames as recommended in the Caltrans June 2010 bridge inspection report.

Planning and Programming Status

Project Definition is complete.

Design Progress

The designer selection process is underway.

Construction Progress

No construction contract awarded.

Budget Status

This project is tracking on budget.

Schedule Status

This project is trending on schedule.

<u>Issues</u>



LANDSIDE ELEMENT - Coastal Dunes Improvement Project (L012A)

Project Description

This project proposes to restore the coastal dunes to a natural state by the removal of the existing pavements from certain abandoned streets and sidewalks and the planting and/or seeding with native coastal plants. This project is a requirement of the 2006 Stipulated Settlement Agreement. Item G of the Agreement calls for a project with a budget not exceeding \$3 million to:

- 1) Remove as much existing pavement as possible from abandoned streets and sidewalks, and;
- 2) Plant appropriate native vegetation in that area.

Planning and Programming Status

Project Definition is complete.

Design Progress

A task order initiating the design is approved.

Construction Progress

No construction contract awarded.

Budget Status

This project is tracking on budget.

Schedule Status

This project is trending on schedule.

Issues



LANDSIDE ELEMENT - AOA Perimeter Fence (World Way West) Phase 3 (L003A)

Project Description

This project will enhance approximately 2.2 miles of fence from Taxiway AA to Coast Guard Road of LAX and will be constructed in the same manner as Phases 1 and 2. This project also provides security lighting and electrical duct banks along portions of World Way West from Taxiway AA to Coast Guard Road.

Planning and Programming Status

Project Definition is complete.

Design Progress

Design is 100% complete.

Construction Progress

Construction contract awarded to Griffith Company December 8, 2008.

Notice to Proceed issued January 22, 2009.

Construction is 100% complete including final punch list items.

Budget Status

This project has been completed under budget; and the project close-out is anticipated in September 2011.

Schedule Status

This project has been completed.

Final Change Orders and Payment Request are completed.

Notice of Acceptance of the project has been filed with the County Recorder.

<u>Issues</u>

None.



RESIDENTIAL/SOUNDPROOFING ELEMENT - Noise Mitigation/Soundproofing (City of LA) (S002A)

Project Description

This project will provide soundproofing of approximately 9,400 eligible dwelling units making them land use compatible.

Planning and Programming Status

Not applicable.

Design Progress

Corlett Skaer & DeVoto was selected for a Short Form Contract not to exceed \$150,000. NTP has been issued to design plans on 78 units.

Construction Progress

Various Construction Contracts ongoing.

This component of the Noise Mitigation / Soundproofing Program is 89% complete.

Budget Status

This project is trending to complete on budget.

Schedule Status

This project is on track to be completed in 2012.

<u>Issues</u>



TERMINAL ELEMENT - Fire Life Safety System Upgrades T1 & T2 (T006A)

Project Description

This project replaces the existing, outdated, noncompliant Fire Life Safety Systems in Terminals 1 and 2 with new systems that will bring T1 and T2 in full compliance with Los Angeles Fire Department (LAFD) requirements and current Fire and Building Codes, including the Americans with Disabilities Act's (ADA) visible fire alarm notification requirements. The work includes the upgrades of all fire alarms systems, strobes, enunciator panels, conduit and wiring. Complete tests will be performed at installation milestones to assure that the new system meets all current requirements. Completing this work will eliminate costly fire watch conditions and provide effective warning signals for passengers and users of the terminals in case of fire and other emergencies.

Planning and Programming Status

Project Definition is Complete.

Design Progress

No design contract awarded.

Construction Progress

The authorization to advertise for a construction contract was approved in December 2010 and advertised in May 2011. Construction bids were received in June 2011; and the contract award is forecast for Board approval in August 2011.

Budget Status

This project is tracking on budget.

Schedule Status

This project is trending on schedule.

<u>Issues</u>



TERMINAL ELEMENT - Elevators and Escalators Replacement (T001A)

Project Description

This project will upgrade / replace all aging elevators, escalators and moving walkways at LAX, which have exceeded their useful life expectancy. These units will be upgraded/replaced in staggered Priority Groups.

Planning and Programming Status

Project Definition is complete.

Design Progress

Priority II-IV Site Mods - Design is 100% complete.

Priority II-IV GC MRL Elevators - Design is 85% complete.

Construction Progress

Priority I Site Mods - Construction contract awarded to W.E. O'Neil Construction Company on August 17, 2009 - Construction is 80% complete.

Priority II - Procurement - Fabrication is at 15%. The first two units were installed in June 2011.

Priority II-IV Site Mods - Original bids were rejected due to scope change. The modified scope is expected to re-advertise in July 2011.

Priority II-IV GC MRL Elevators - No construction contracts awarded.

Parking Structure MRL Elevators - No construction contracts awarded.

Budget Status

Each active project remains on track to finish within the respective project budget.

Schedule Status

The Priority 1 Units installation is projected to extend to mid-December 2011 due to access issues in Terminal 5. Resequencing future work is underway and Milestone extensions have been issued to account for compensable delays. A Change Order to extend the contract duration was approved by the Board in July 2011.

<u>Issues</u>

Sequence of work at Terminal 6 will cause delays to the current KONE contract. A forthcoming Change Order to extend KONE's contract is being negotiated with Kone and will be prepared for Board action.



WORK IN PROGRESS OVERVIEW

User's Guide - Work in Progress

This section lists the projects that are in various stages of pre-development. Typically, these projects represent efforts for which LAWA has committed funding for the design; not the construction. A project in this category will experience variability as the design is refined, until it is deemed operationally and economically viable and moved into an execution element.



WORK IN PROGRESS - Interim Taxiway Safety Improvement Project (ITSIP) (A006B)

Project Description

The Interim Taxiway Safety Improvement Project (ITSIP) relocates three high-speed exit taxiways between the North Airfield Runways. The relocated taxiways reduce the likelihood and severity of potential runway incursions without significant impacts to runway occupancy and operational efficiency. The construction elements include demolition and decommissioning of existing taxiways, construction of new taxiways using concrete and asphalt pavement, pavement striping and marking, airfield lighting modifications and modifications to navigational equipment, as needed.

Issues / Status

The design was awarded to Post, Buckley, Schuh & Jernigan, Inc. (PBS&J) in September 2010. The scoping and cost validation work is underway.



WORK IN PROGRESS - Pavement Management Program - VNY Taxilane A2 Rehabilition - Phase 2 (A010B)

Project Description

This project is the second and last phase of pavement rehabilitation for Taxilane A2 at Van Nuys Airport. This complete rehabilitation of the taxilane will allow for its dual usage which will increase safety and allow for further development of aviation services within that portion of the airfield. The project is eligible for 95% AIP reimbursement.

Issues / Status

Construction bids were received in May 2011; and the contract award is forecast for August 2011.



WORK IN PROGRESS - Runway Safety Area Improvements Project - South Side (A012A)

Project Description

This project entails the demolition of existing taxiway connector B16, construction of new taxiways and taxiway connectors, and the extension of Runway 7L at LAX. The construction elements include grading, construction of new runway and taxiway pavement, associated storm drains and electrical utilities, pavement markings and striping, airfield lighting modifications, installation of new lights, Navaids relocation, barricades, blast fence and other specialty items.

Issues / Status

The 30% design submittal is progressing.



WORK IN PROGRESS - Runway 25R East End Reconstruction - (Including Taxiways B & C) (A014A)

Project Description

The purpose of the project is to rehabilitate the deteriorating concrete pavement at the east end of Runway 7L/25R and Taxiway B. The project also includes the east end realignment and extension of Taxiway C.

Issues / Status

The 30% design submittal is being finalized.



WORK IN PROGRESS - AOA Perimeter Fence Requirement - Phase 4 (L014A)

Project Description

This phase of the project will enhance the security of the Airport Operation Areas (AOA) perimeter fencing along Imperial Highway, Aviation and Century Boulevards by either replacing the existing fencing or by providing additional proactive security measures similar to those that are already in place along all other portions of the AOA at LAX. Completing this project, which is the last phase of a multi-phased security fencing program, will ensure that AOA fencing along the entire perimeter of LAX meets the same enhanced security standards.

Issues / Status

The authorization to advertise for a construction contract was approved in February 2011; and the contract award is forecast for August 2011.



WORK IN PROGRESS - Manchester Square / Belford Demolition Program (L015A)

Project Description

This project will demolish several residential properties, both single- and multi-family types, located in the Manchester Square and Belford residential neighborhoods. This demolition scope includes legal disposal of demolition debris; abatement of asbestos, lead and other hazardous materials; all regulatory notifications; temporary and permanent fencing and site security; recycling of salvageable materials; dust and noise control; and site grading and landscaping.

Issues / Status

The Project Definition phase is underway.



WORK IN PROGRESS - VNY Soundproofing (S008A)

Project Description

The Van Nuys program consists of soundproofing 1,049 eligible dwelling units. Typical improvements include, but are not limited to, the replacement of windows, doors, fireplace doors and dampers, installation of attic baffles, insulation and ventilation/HVAC systems. The Program is strictly voluntary and free of charge to the homeowners.

At this time, 53-units are ready to be included in a construction contract. The owners of these units have signed and approved the scopes of work, installation agreements and have submitted proof of ownership. Completion of these units at VNY will complete the current VNY Soundproofing Program that started in 2000.

Issues / Status

The Board report recommending award of this contract is forecast for the August 2011 meeting.



WORK IN PROGRESS - Bradley West T4 Connector (T011A)

Project Description

The project provides a passenger connection between Terminal 4 and the Tom Bradley International Terminal (TBIT). The project also includes a building shell that will accommodate in-line baggage screening provided by American Airlines, a passenger Security Screening Check Point (SSCP), and an airside passenger bus terminal.

Issues / Status

The solicitation process for a Design-Build contractor is being developed.



PROGRAM MASTER SCHEDULE OVERVIEW

User's Guide - Schedule

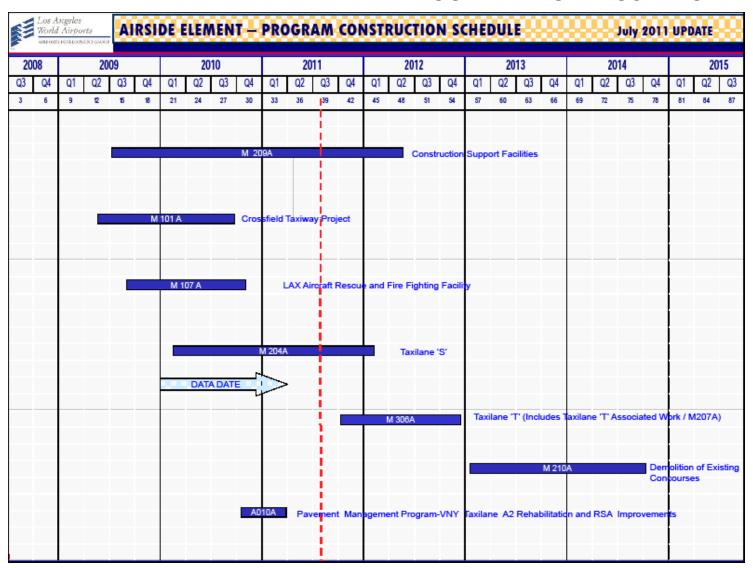
The information provided herein is designed to furnish users of the Airport Development Group (ADG) Program Construction Schedule Report with greater knowledge and a better understanding of the composition of the various components of the schedule report.

Data Date - Is a vertical line showing the current date of the report. Dates to the left side of the data date are known. Dates to the right side of the data date are projected.

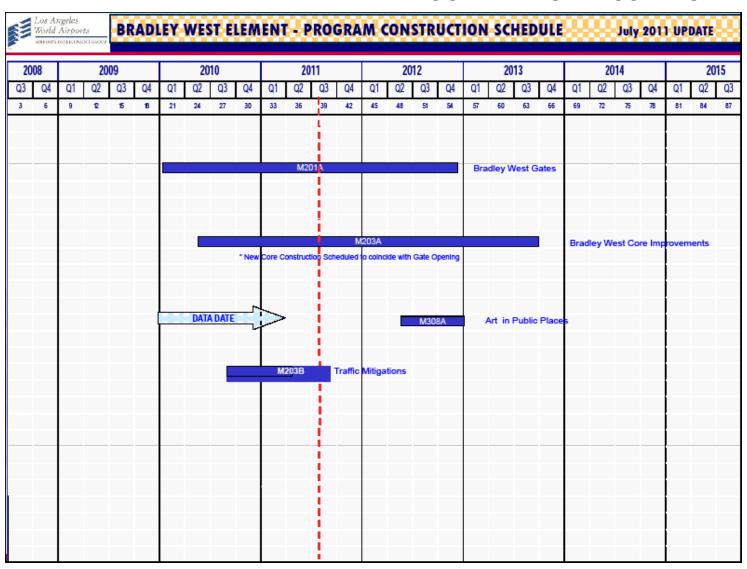
Project Schedule Bar - Is the blue bar which represents the construction phase for each project; with the exception of the Residential / Soundproofing projects which contains planning, design and construction phases.

Project Number - Is a unique identifier for each project that enables the reader to easily correlate scope, schedule and budget.






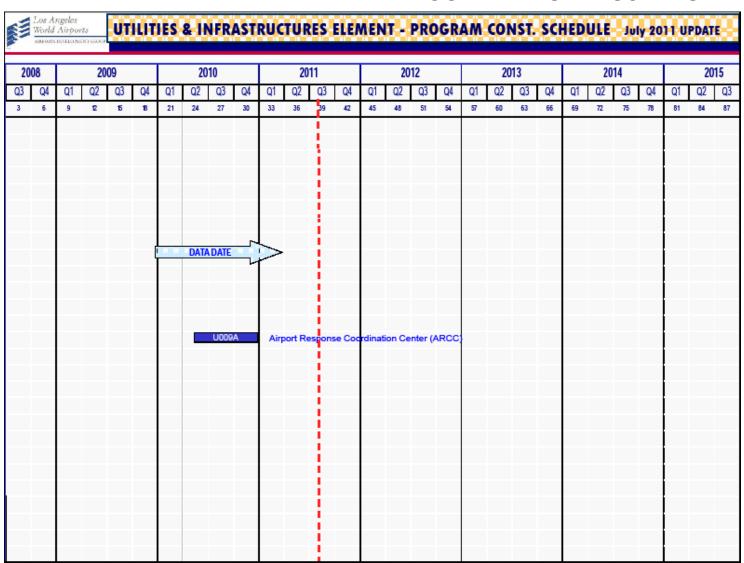









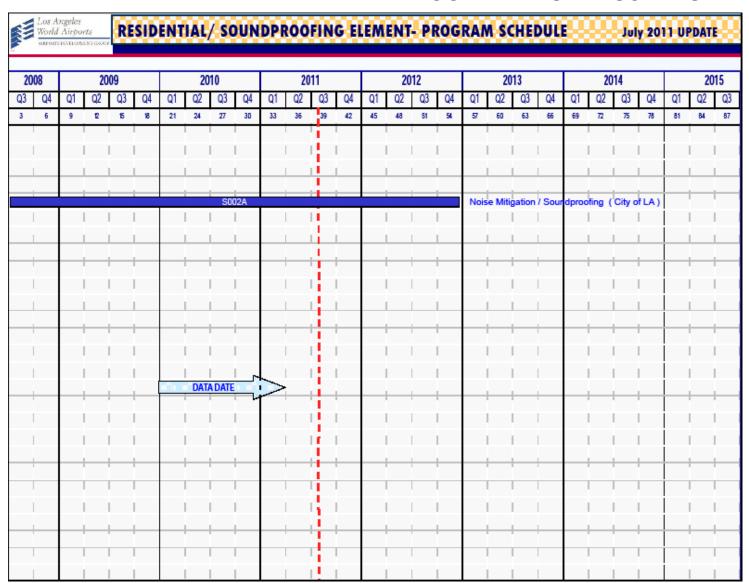




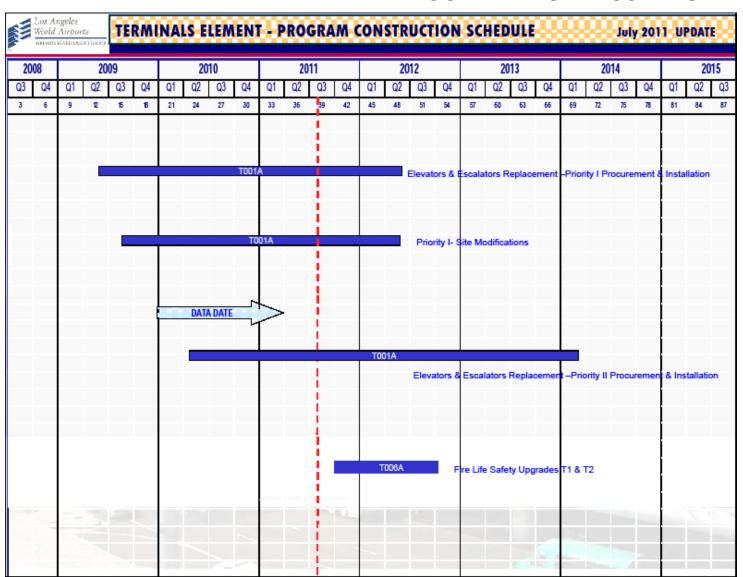














BUDGET OVERVIEW

User's Guide - Budget Reports

The information provided herein is designed to furnish users of the Airport Development Group (ADG) Budget Reports with greater knowledge and a better understanding of the composition of the various components of the budget report.

Baseline Budget - Is the estimated cost of the project as it was reported in the November 2009 report with the exception of the Crossfield Taxiway project which is from the February 2009 Operating Statement (OS) budget report.

Current Budget - Is the estimated cost of the project as it was planned plus or minus any processed revisions.

Committed to Date - Is the total contractual obligation to date for the project, e.g. awarded design contracts, awarded construction contracts, authorized task orders, etc.

Incurred to Date - Is the total of invoices received to date for the project.

Estimate at Completion (EAC) - Is the latest estimate of the total cost of the project.

Variance - Is the difference between Budget minus Estimate at Completion (EAC).

Percent (%) Incurred - Calculated as Incurred to Date divided by Estimate at Completion, this column provides a financial-oriented progress indicator.

Percent (%) Contingency Used: Calculated as the change in Contingency divided by Original Contingency, this column provides an indicator for project contingency-usage.



PROGRAM COST SUMMARY REPORT

as of 6/30/2011

			(dollars in thousa	ands)				
Description	Baseline Budget	Current Budget	Committed to Date	Incurred to Date	Estimate at Completion	Variance (Budget-EAC)	% Incurred	% Cont Used
Airside Element	650,660	654,559	357,940	267,854	617,263	37,295	43%	58%
Bradley West Element	1,545,020	1,586,203	1,139,797	498,271	1,523,001	63,202	33%	15%
CUP Replacement Element	438,085	438,085	340,029	75,775	385,993	52,092	20%	1%
Utilities & Infrastructure Element	8,175	13,914	13,639	12,566	13,730	185	92%	100%
Landside Element	39,062	39,062	14,766	14,614	34,699	4,363	42%	100%
Residential/Soundproofing Element	180,000	160,000	148,326	142,241	160,000	0	89%	0%
Terminal Element	275,300	246,326	98,922	49,891	207,160	39,166	24%	19%
Subtotal	3,136,302	3,138,149	2,113,419	1,061,212	2,941,846	196,303	36%	23%
Unallocated Contingency	N/A	312,370	0	0	N/A	N/A	N/A	N/A
Subtotal	N/A	3,450,519	2,113,419	1,061,212	N/A	N/A	N/A	N/A
Work in Progress	N/A	N/A	6,889	980	N/A	N/A	N/A	N/A
Program Total	N/A	3,450,519	2,120,308	1,062,192	N/A	N/A	N/A	N/A

^{1.} The current budget and estimate at completion excludes escalation



AIRSIDE ELEMENT BUDGET REPORT as of 6/30/2011

		_		(dollars in thous	sands)				
Project #	Description	Baseline Budget	Current Budget	Committed to Date	Incurred to Date	Estimate at Completion	Variance (Budget-EAC)	% Incurred	% Cont Used
M209A	Construction Support Facilities	14,790	8,425	7,157	6,420	7,309	1,116	88%	40%
M101A	Crossfield Taxiway Project	177,760	145,678	143,550	132,586	137,978	7,700	96%	95%
M107A	LAX Aircraft Rescue and Fire Fighting Facility	14,190	14,190	13,951	13,759	14,225	(35)	97%	98%
M205A	Bradley West - Aprons	111,870	111,870	25,434	14,264	103,932	7,938	14%	2%
M204A	Taxilane 'S'	174,980	157,618	146,822	87,030	160,681	(3,064)	54%	78%
M306A	Taxilane 'T'	96,500	156,208	14,188	7,796	144,898	11,310	5%	0%
M210A	Demolition of Existing Concourses	52,600	52,600	1,891	1,761	43,604	8,996	4%	0%
	Pavement Management Program - VNY Taxilane A2 Rehabilitation and RSA Improvements	7,970	7,970	4,947	4,238	4,636	3,334	91%	11%
Aiı	rside Element Total	650,660	654,559	357,940	267,854	617,263	37,295	43%	58%

^{1.} The current budget and estimate at completion excludes escalation



BRADLEY WEST ELEMENT BUDGET REPORT as of 6/30/2011

(dollars in thousands) Variance % % Cont **Description Baseline** Current Committed to Incurred to Estimate at **Project** (Budget-EAC) # **Budget Budget Date** Date Completion Incurred Used M201A Bradley West Gates 742,954 744,879 643,532 315,397 737,724 7,155 43% 30% M203A Bradley West Core Improvements 833,489 793,164 488,757 181,121 777,739 55,750 23% 0% M203B Construction Traffic Mitigations 2,475 2,148 1,753 2,178 297 80% 34% 3,542 M308A Art In Public Places 5,360 5,360 5,360 0 5,360 0 0% 0% **Bradley West Element Total** 1,545,020 1,586,203 1,139,797 498,271 1,523,001 63,202 33% 15%

Notes:



CUP REPLACEMENT ELEMENT BUDGET REPORT

as of 6/30/2011

	(dollars in thousands)									
Project #	Description	Baseline Budget	Current Budget	Committed to Date	Incurred to Date	Estimate at Completion	Variance (Budget-EAC)	% Incurred	% Cont Used	
C001A	Central Utility Plant	438,085	438,085	340,029	75,775	385,993	52,092	20%	1%	
CU	P Replacement Element Total	438,085	438,085	340,029	75,775	385,993	52,092	20%	1%	

Notes:



UTILITIES & INFRASTRUCTURE ELEMENT BUDGET REPORT

as of 6/30/2011

				(dollars in thous	sands)				
Project #	Description	Baseline Budget	Current Budget	Committed to Date	Incurred to Date	Estimate at Completion	Variance (Budget-EAC)	% Incurred	% Cont Used
U009A	Airport Response Coordination Center (ARCC)	8,175	13,914	13,639	12,566	13,730	185	92%	100%
Uti	ilities & Infrastructure Element Total	8,175	13,914	13,639	12,566	13,730	185	92%	100%

Notes:



LANDSIDE ELEMENT BUDGET REPORT as of 6/30/2011

				(dollars in thous	sands)				
Project #	Description	Baseline Budget	Current Budget	Committed to Date	Incurred to Date	Estimate at Completion	Variance (Budget-EAC)	% Incurred	% Cont Used
1	Second Level Roadway Expansion Joint and Deck Repairs	18,900	18,900	6	2	17,500	1,400	0%	0%
L012A	L012A Coastal Dunes Improvement Project		3,000	341	230	2,780	220	8%	0%
L003A	AOA Perimeter Fence (World Way West) Phase 3	17,162	17,162	14,419	14,382	14,419	2,743	100%	100%
La	ndside Element Total	39,062	39,062	14,766	14,614	34,699	4,363	42%	100%

Notes:



RESIDENTIAL/SOUNDPROOFING ELEMENT BUDGET REPORT

as of 6/30/2011

				(dollars in thous	sands)				
Project #	Description	Baseline Budget	Current Budget	Committed to Date	Incurred to Date	Estimate at Completion	Variance (Budget-EAC)	% Incurred	% Cont Used
S002A	Noise Mitigation/Soundproofing (City of LA)	180,000	160,000	148,326	142,241	160,000	0	89%	0%
Re	sidential/Soundproofing Element Total	180,000	160,000	148,326	142,241	160,000	0	89%	0%

Notes:



TERMINAL ELEMENT BUDGET REPORT

as of 6/30/2011

				(dollars in thous	sands)				
Project #	Description	Baseline Budget	Current Budget	Committed to Date	Incurred to Date	Estimate at Completion	Variance (Budget-EAC)	% Incurred	% Cont Used
T006A	Fire Life Safety System Upgrades T1 & T2	5,300	5,300	280	268	3,572	1,728	8%	0%
T001A Elevators and Escalators Replacement		270,000	241,026	98,642	49,623	203,588	37,438	24%	21%
Те	rminal Element Total	275,300	246,326	98,922	49,891	207,160	39,166	24%	19%

Notes:



WORK IN PROGRESS BUDGET REPORT as of 6/30/2011

				(dollars in thous	sands)				
Project #	Description	Baseline Budget	Current Budget	Committed to Date	Incurred to Date	Estimate at Completion	Variance (Budget-EAC)	% Incurred	% Cont Used
	Pavement Management Program - VNY Taxilane A2 Rehabilition - Phase 2	N/A	N/A	0	0	N/A	N/A	N/A	N/A
1	Runway Safety Area Improvements Project - South Side	N/A	N/A 0	0	0	N/A	N/A	N/A	N/A
A014A	Runway 25R East End Reconstruction - (Including Taxiways B & C)	N/A	N/A 0	0	0	N/A	N/A	N/A	N/A
L014A	AOA Perimeter Fence Requirement - Phase 4	N/A	N/A	135	43	N/A	N/A	N/A	N/A
L015A	Manchester Square / Belford Demolition Program	N/A	N/A	0	0	N/A	N/A	N/A	N/A
S008A	VNY Soundproofing	N/A	N/A	0	0	N/A	N/A	N/A	N/A
T011A	Bradley West T4 Connector	N/A	N/A	0	0	N/A	N/A	N/A	N/A
A006B	A006B Interim Taxiway Safety Improvement Project (ITSIP)		N/A	6,754	937	N/A	N/A	N/A	N/A
Wo	ork in Progress Element Total	N/A	N/A	6,889	980	N/A	N/A	N/A	N/A

Notes:



PROGRAM CASH FLOW OVERVIEW

User's Guide - Cash Flow

The information provided herein is designed to furnish users of the Airport Development Group (ADG) Cash Flow Reports with greater knowledge and a better understanding of the cash flow report.

Monthly Plan - Is the estimated cost of the work anticipated for a given month.

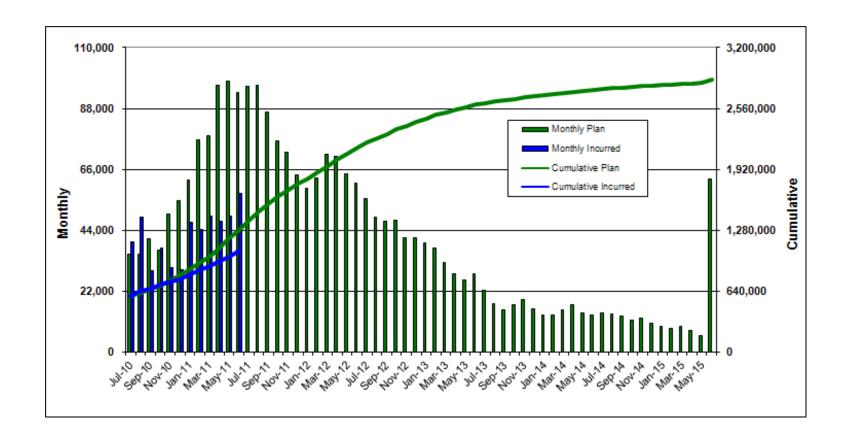
Monthly Incurred - Is the cost of the work actually completed and invoiced for a given month.

Cumulative Plan - Represents the summation of the Monthly Plan amounts, to a given point in time, and provides the user with an overall forecast.

Cumulative Incurred - Represents the summation of the Monthly Incurred amounts, to a given point in time, and provides the user with the total amount invoiced.



PROGRAM CASH FLOW as of 6/30/2011

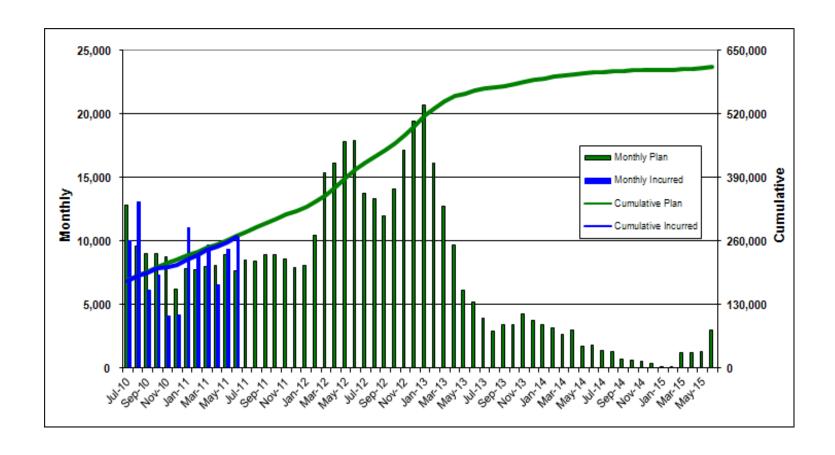


- 1. Unallocated Contingency is not included.
- 2. Escalation is not included.



AIRSIDE ELEMENT CASH FLOW

as of 6/30/2011

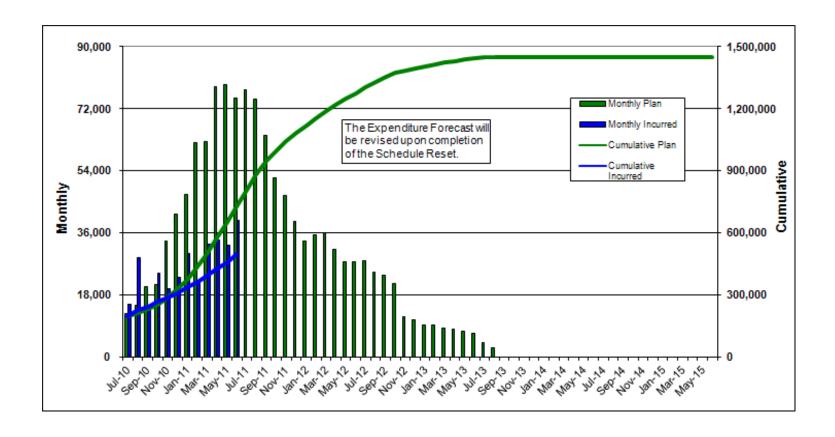


- 1. Unallocated Contingency is not included.
- 2. Escalation is not included.



BRADLEY WEST ELEMENT CASH FLOW

as of 6/30/2011

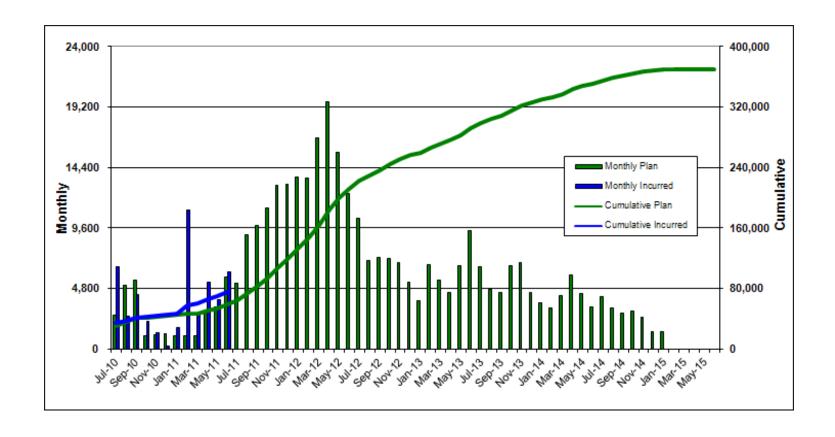


- 1. Unallocated Contingency is not included.
- 2. Escalation is not included.



CUP REPLACEMENT CASH FLOW

as of 6/30/2011

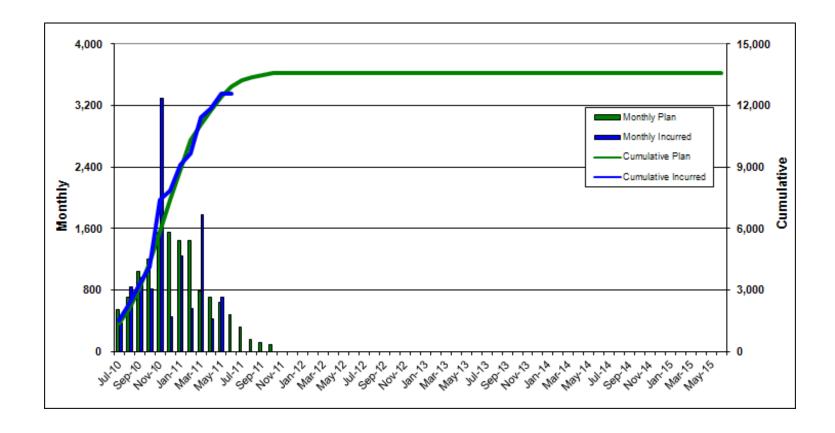


- 1. Unallocated Contingency is not included.
- 2. Escalation is not included.



UTILITIES & INFRASTRUCTURE ELEMENT CASH FLOW

as of 6/30/2011

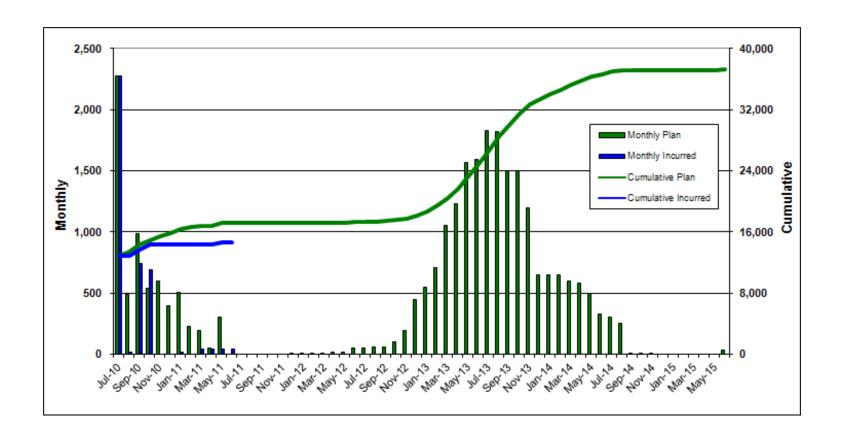


- 1. Unallocated Contingency is not included.
- 2. Escalation is not included.



LANDSIDE ELEMENT CASH FLOW

as of 6/30/2011

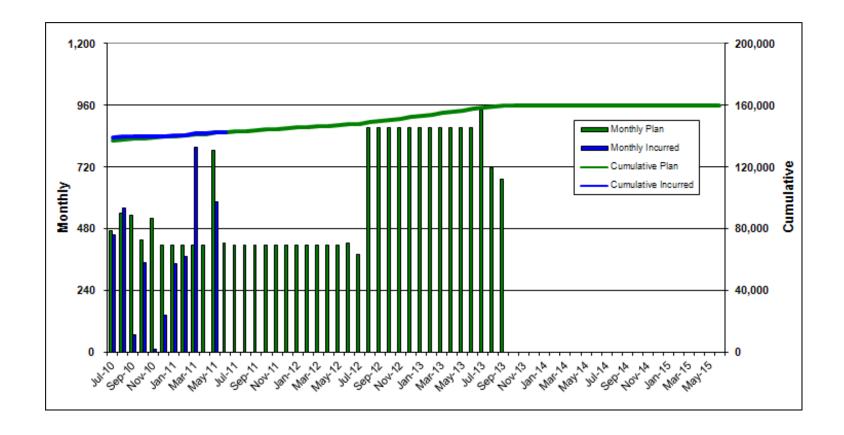


- 1. Unallocated Contingency is not included.
- 2. Escalation is not included.



RESIDENTIAL/SOUNDPROOFING ELEMENT CASH FLOW

as of 6/30/2011

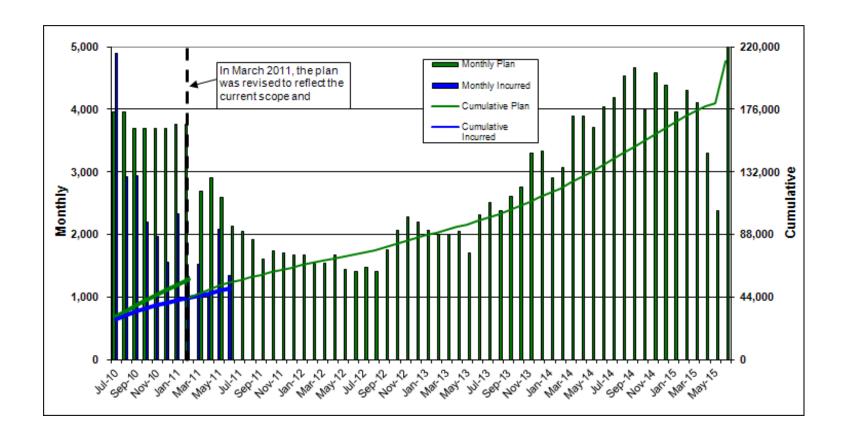


- 1. Unallocated Contingency is not included.
- 2. Escalation is not included.



TERMINALS ELEMENT CASH FLOW

as of 6/30/2011



- 1. Unallocated Contingency is not included.
- 2. Escalation is not included.



CHANGE ORDER OVERVIEW

User's Guide - Change Order

The information provided herein is designed to furnish users of the Airport Development Group (ADG) Change Order Reports with greater knowledge and a better understanding of the composition of the various components of the change order report.

Change Orders - Process by which an adjustment is made to the total contract capacity.

CGMP Revision - Process by which the value of a CGMP is adjusted within the original total contract capacity. This process is employed by the Bradley West Element - Gates and Core projects in the administration of the Construction Management at Risk (CMAR) contracts.



CHANGE ORDERS as of 7/31/2011

Element **Project** Change Contract < \$150K \$150K - \$1Mil > \$1Mil **Notes Order No Airside Element** M204A - TAXILANE 'S' DA-4398 \$145,000 Vehicle Check for Post 21 (Feb. 2011-June 2011) 0031 Phase 1 and 3 Revised Demolition Limits, Phase 1B Additional Survey DA-4398 0032 \$81,358 and Utility Demolition, Excavation Credit for Fuel Bore Pit, Taxiway D Curve Flattening, Relocate LAWA Fiber Optic Cable 5025 and 5026, Phase 3A Storm Manhole Cap



CHANGE ORDERS - Continued as of 7/31/2011

Element

Project Contract	Change Order No	< \$150K	\$150K - \$1Mil	> \$1Mil	Notes
Bradley West Element					
DA-4337 - BRADLEY WE	ST GATES (DA-4	1337)			
DA-4337/CGMP02	0122	\$469			02.122 IWBT OCIP Credit
DA-4337/CGMP02	0131	\$3,217			02.131 Embeds at North (N11-N1) and South Concourse - Bend Rebar
DA-4337/CGMP02	0134	(\$62,133)			02.134 Asphalt and Concrete Removal Modifications
DA-4337/CGMP02	0136	\$66,112			02.136 IWBT Fire Water Line Modifications
DA-4337/CGMP02	0138	\$93,534			02.138 Bulletin H005 and associated changes to Reclaimed Water System
DA-4337/CGMP02	0139	\$14,805			02.139 Added Valve in Existing Water Line
DA-4337/CGMP03	0015	(\$23,810)			03.15 Revisions to Sanitary Sewer Utility Line Credit
DA-4337/CGMP04	0064	\$29,477			4.64 BWG - Edge of Slab Conditions and Sterile Corridor Duct Opening GDN-047
DA-4337/CGMP04	0066	\$37,900			4.66 Exterior Frame (Sill) Detail
DA-4337/CGMP04	0068	\$684			4.68 RFI 3641 - Decrease 134 louver size to 3'0"
DA-4337/CGMP04	0070	\$103,887			4.70 Level 4 curtain wall embeds change, RFI 3039, 1930
DA-4337/CGMP05	0021	(\$18,549)			5.21 Gates CMU Veneer Wall Anchors - Credit
DA-4337/CGMP05	0023	\$41,342			05.23 Spacing of Exterior Masonry Veneer Anchors
DA-4337/CGMP06	0012	(\$56,692)			06.12BWG Crown Corr Air Barrier Reconciliation
DA-4337/CGMP07	0034	\$1,221			07.34 Gates Louver Coordination on Level 03 of North Concourse
DA-4337/CGMP07	0035	\$4,667			07.35 Miscellaneous Rated Enclosures at Level 3 Ceiling
DA-4337/CGMP07	0037	\$28,413			7.37 BWG- WAL, RFI 2662, Additional piping, valves, & figs. for Bulletin 5
DA-4337/CGMP07	0038	(\$7,595)			7.38 BWG- WAL, RFI 3710 Deduct Balancing valves at suction pumps
DA-4337/CGMP08	0018	\$11,246			08.18 Miscellaneous Rated Enclosures at Level 3 Ceiling
DA-4337/CGMP08	0019	\$12,284			08.19 Column Line BB and N6-N5 Sump Pit Power and BAS
DA-4337/CGMP08	0020	\$8,147			08.20 BWG Temporary Power Coordination Study
DA-4337/CGMP08	0021	\$5,557			08.21 BWG Electrical Added Conduits from Submittal 0086-BWG-09
DA-4337/CGMP08	0022	\$15,032			08.22 Light Fixtures and Revision to North and South Sump Pump Electrical
DA-4337/CGMP08	0023		\$185,820		08.23 BWG Rain Tight Compression Fittings at PC Air Room
DA-4337/CGMP08	0024	\$26,358			08.24 LAFD Knox Box Additions
DA-4337/CGMP09	0010	\$365			09.10 Gates Louver Coordination on Level 03 of North Concourse
DA-4337/CGMP09	0014	\$148,477			09.14 Added Metal Stud Bracing by JAMA at outer Structural Beams



Bradley West Element				
DA-4337 - BRADLEY WES	ST GATES (DA-4	337)		
DA-4337/CGMP09	0015	\$55,753		9.15 RFI 3626 Support for Hat Channels at Downspout Covers
DA-4337/CGMP10	0023	\$6,752		10.23 Shaftwall at Pier Void Spaces
DA-4337/CGMP12	0011	\$37,454		12.11 BWG - Edge of Slab Conditions and Sterile Corridor Duct Opening GDN-047
DA-4382 - BRADLEY WES	ST CORE (DA-43	82)		
DA-4382/CGMP01	0002		\$3,751,873	01.02 Contingency Transfers for Tower Cranes and Man-hoist
DA-4382/CGMP01	0003		\$4,262,922	01.03 West Temporary Staging Area and Laydown Lot
DA-4382/CGMP02	0010	(\$99,275)		02.10 Contingency Transfers for Tower Cranes and Man-hoist
DA-4382/CGMP02	0011	\$1,214		02.11 CD 0224 Continental City Snow Fences
DA-4382/CGMP03	0037	\$981		03.37 TPAR: CD-0095 - Additional Ground Clamp for 34.5kV 5 Inch Galvanized Conduit
DA-4382/CGMP03	0038	(\$220,611)		03.38 Contingency Transfers for Tower Cranes and Man-hoist
DA-4382/CGMP03	0039	\$4,789		03.39 CD 0505 TPAR: Unforeseen Field Conditions while Installing Four Inch Domestic Water Line
DA-4382/CGMP03	0040	\$4,291		03.40 TPAR CD-0063 Bulletin H21, DWP Transformer Equipment Pad Revisions
DA-4382/CGMP03	0041	(\$11,500)		03.41 TPAR: CD 0069R2, Bulletin H23R2 Communications Modifications
DA-4382/CGMP04	0047	(\$691,463)		04.47 Contingency Transfers for Tower Cranes and Man-hoist
DA-4382/CGMP04	0049	\$41,744		04.49 CD 0448 RFI 2201 Change Elevator Traveling Cable from CAT 6A to Fiber Optic
DA-4382/CGMP04	0052	\$8,945		04.52 TEE Relocate Spare CAT 6A Termination for ACAM Doors to Micro Backboard
DA-4382/CGMP05	0012	(\$136,054)		05.12 Contingency Transfers for Tower Cranes and Man-hoist
DA-4382/CGMP05	0013	\$4,499		05.13 CD 0179 Core Roof Soffit Pinch and Access Hatch Detail
DA-4382/CGMP06	0016	\$9,977		06.16 CD 0500 RFI 860 Pedestal Clarification for Column Y5-X18
DA-4382/CGMP08	0018	(\$1,080,995)		08.18 Contingency Transfers for Tower Cranes and Man-hoist
DA-4382/CGMP08	0020	\$11,975		08.20 CD 0260 RFI 1625 - BWC Telecom - Conduits TR-1C7-20 / TR 2C7-18
DA-4382/CGMP08	0021	\$37,574		0821 CD 0374 - RFI 1798 - BWC Telecom Conduits TR-4C4-22 / TR-4C5-20
DA-4382/CGMP08	0022	\$44,302		08.22 CD 0375 - BWC Telecom - South Concourse Communication Conduit Rerouting at Bus Drop Off Area
DA-4382/CGMP09	0008	(\$474,314)		09.08 Contingency Transfers for Tower Cranes and Man-hoist
DA-4382/CGMP09	0009	\$4,210		09.09 CD 0179 Core Roof Soffit Pinch and Access Hatch Detail (Framing)
DA-4382/CGMP10	0004	(\$33,091)		10.04 Contingency Transfers for Tower Cranes and Man-hoist
DA-4382/CGMP11	0002	(\$330,917)		11.02 Contingency Transfers for Tower Cranes and Man-hoist
DA-4382/CGMP12	0008	(\$198,551)		12.08 Contingency Transfers for Tower Cranes and Man-hoist
DA-4382/CGMP12	0009	\$37,460		12.09 CD 0414 RFI 1380 - Ceiling Finish Discrepancies



Bradley West Element

DA-4382 - BRADLEY WEST CORE (DA-4382)

DA-4382/CGMP13 0005 (\$486,602) 13.05 Contingency Transfers for Tower Cranes and Man-hoist



CHANGE ORDERS - Continued as of 7/31/2011

Element					as of 7/31/2
Project Contract	Change Order No	< \$150K	\$150K - \$1Mil	> \$1Mil	Notes
CUP Replacement Ele	ment				
C001A - CENTRAL UTII	LITY PLANT				
DA-4554/000	0004	\$0			ADD SC-13 to the Contract
Utilities & Infrastructu	re Element				
Landside Element					
Residential/Soundpro	ofing Element				
Terminal Element					
T001A - ELEVATORS A	ND ESCALATORS	REPLACEMENT			
DA-4371	0004		\$710,706		Third Party Requirements - re-sequencing work., Required tie-ins to existing building systems and utilities., Investigate unforeseen field conditions, engineer solutions., Plan corrections for installation of owner funished esc trusses and ele pump units.



Bradley West- Gates

CHANGE TYPE	EXECUTED CHANGES (CUMMULATIVE)	APPROVED CHANGES (CUMMULATIVE)	SUBTOTAL	% OF CONTRACT VALUE
DESIGN EVOLUTION	28,536,003	597,033	29,133,036	4.69%
DOCUMENT CORRECTION	7,489,969	1,848,398	9,338,367	1.50%
FIELD CONDITIONS	2,118,915	94,224	2,213,139	0.36%
OWNER BETTERMENT	(384,846)	670,190	285,344	0.05%
CODE REQUIREMENT	443,553	250,512	694,065	0.11%
TOTAL	38,203,594	3,460,357	41,663,951	6.70%



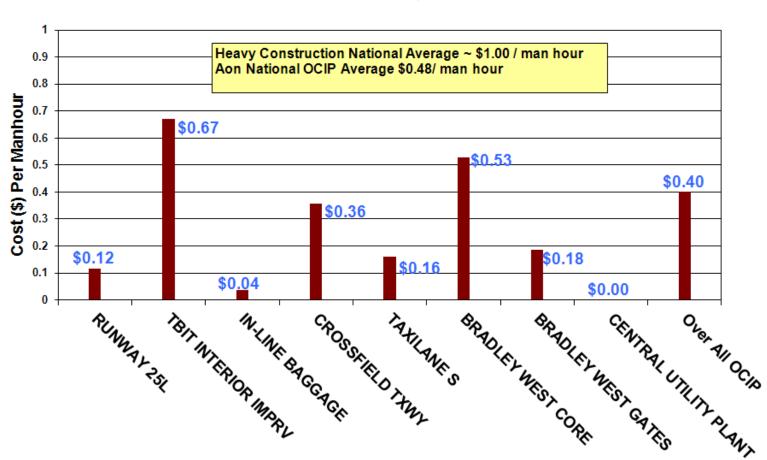
Bradley West- CORE

CHANGE TYPE	EXECUTED CHANGES (CUMMULATIVE)	APPROVED CHANGES (CUMMULATIVE)	SUBTOTAL	% OF CONTRACT VALUE
DESIGN EVOLUTION	25,770,227	2,743,948	28,514,175	4.58%
DOCUMENT CORRECTION	1,868,586	502,770	2,371,356	0.38%
FIELD CONDITIONS	3,526,374	52,385	3,578,759	0.57%
OWNER BETTERMENT	2,894,371	5,171,299	8,065,670	1.30%
CODE REQUIREMENT	3,245,983	41,785	3,287,768	0.53%
TOTAL	37,305,541	8,512,187	45,817,728	7.36%



OCIP as of 6/30/2011

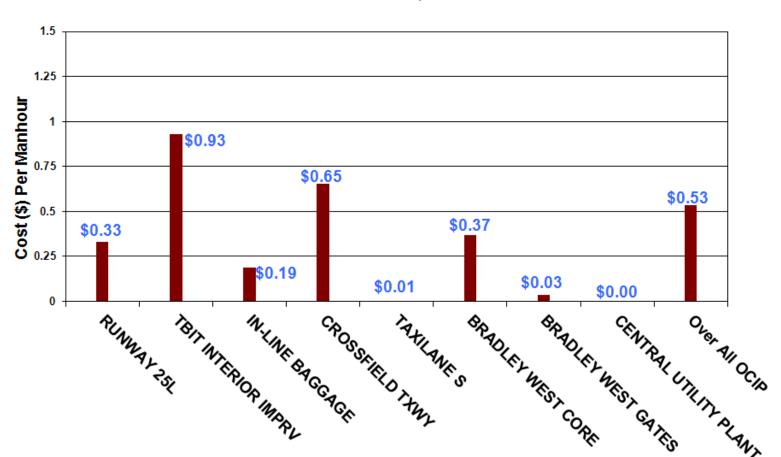
LAWA OCIP Workers Compensation Loss Performance - as of June 30, 2011 -





OCIP - Continued as of 6/30/2011

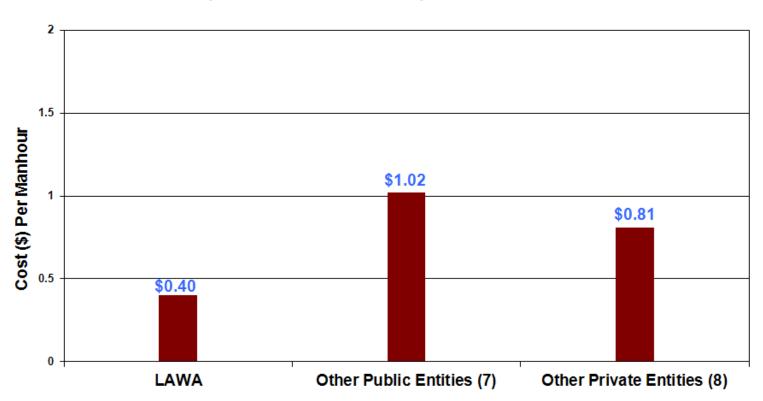
LAWA OCIP General Liability Loss Performance - as of June 30, 2011 -





OCIP - Continued as of 6/30/2011

Current Large OCIP Projects Comparison of Workers Comp Costs Per Manhour





MWBE/DBE Subcontractor Utilization Summary Report as of 6/30/2011

Firm AECOM Technical Services, Inc.		DBE or M/WBE Contract	Proposed Level of Participation		Achieved Participation to Date*				
	Contract No.				M/WBE		DBE		Remarks
	DA-4260		12.00	%	N/A %	%	20.40	%	
Arcadis	DA-4413	M/WBE	20.00	%	0.00	%	N/A	%	
CH2M Hill	DA-4414	M/WBE	22.00	%	32.04	%	N/A	%	
Clark / McCarthy Joint Venture	DA-4554	M/WBE	20.10	%	4.18	%	N/A	%	
Fentress Architects	DA-4274	DBE	9.30	%	14.73	%	6.61	%	
Flatiron West, Inc.	DA-4398	DBE	1.00	%	0.77	%	12.53	%	
Griffith Company	DA-4338	M/WBE	6.60	%	2.24	%	N/A	%	
Griffith Company	DA-4478	M/WBE	23.70	%	23.30	%	N/A	%	
Griffith Company	DA-4498	DBE	0.35	%	1.02	%	0.00	%	
Hatch Mott MacDonald, LLC	DA-4275	DBE	11.63	%	N/A	%	20.21	%	
Hellmuth, Obata + Kassabaum, Inc.	DA-4313	M/WBE	25.00	%	38.83	%	N/A	%	
Jacobs Project Management Co.	DA-4417	M/WBE	25.00	%	0.00	%	N/A	%	
KDG Dev + Construction Consulting	DA-4418	M/WBE	20.00	%	0.00	%	N/A	%	
Parsons Transportation Group, Inc.	DA-4415	M/WBE	23.00	%	55.22	%	N/A	%	
Paslay Management Group	DA-4324	M/WBE	10.00	%	17.86	%	N/A	%	
Post, Buckley, Schuh & Jernigan, Inc.	DA-4515	DBE	24.00	%	N/A	%	29.53	%	
Praxis Integrated Communications	DA-4541	M/WBE	10.00	%	0.00	%	N/A	%	
Vanir Construction Management, Inc.	DA-4416	M/WBE	20.00	%	18.01	%	N/A	%	
W.E. O'Neil	DA-4371	M/WBE	6.80	%	11.02	%	N/A	%	
Walsh Austin Joint Venture - Pre- Construction (Gates)	DA-4337	M/WBE	20.00	%	30.10	%	N/A	%	
Walsh Austin Joint Venture - Construction (Gates)	DA-4337	M/WBE	14.00	%	14.97	%	N/A	%	
Walsh Austin Joint Venture - Pre- Construction (Core)	DA-4382	M/WBE	20.00	%	25.84	%	N/A	%	
Walsh Austin Joint Venture - Construction (Core)	DA-4382	M/WBE	14.00	%	13.01	%	N/A	%	
Total Participation:	N/A	N/A	N/A		11.792%		5.384%		
Total Combined Participation:	N/A	N/A	N/A		17.176%				

^{*}Achieved Participation to Date includes progress in the pledged program and progress outside of the pledge.