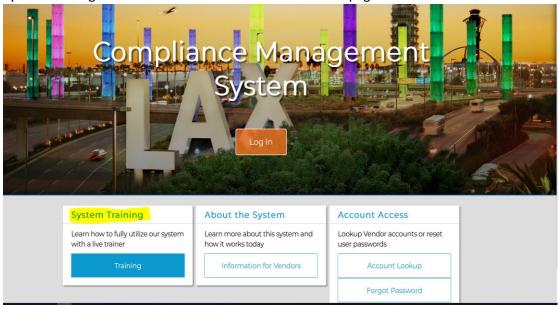
# **How to Access B2G Training: Live Sessions**

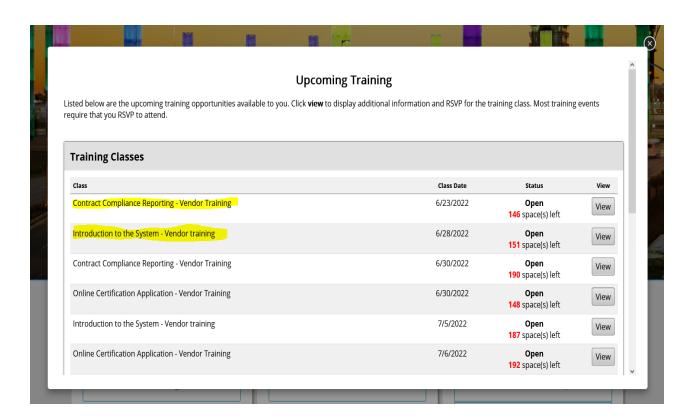
# Method 1:

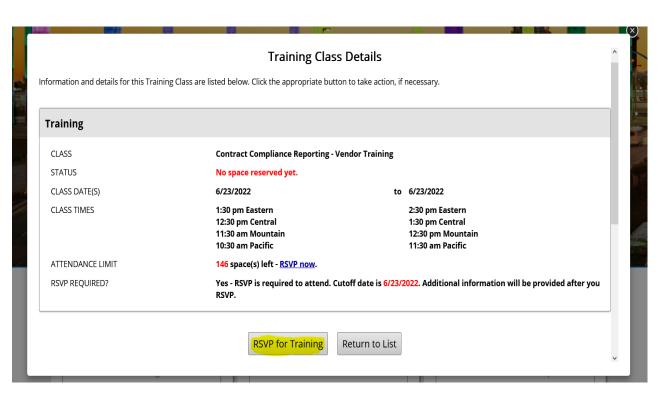
- **1.** The benefit of attending a live session, it gives you the opportunity to learn how to use the system and you can ask questions.
- **2.** Go to the B2G website: <a href="https://lawa.diversitycompliance.com/?TN=lawa">https://lawa.diversitycompliance.com/?TN=lawa</a> you do not login. System training can be accessed at the bottom of the webpage.



- **3.** There are 2 recommended training classes:
  - Introduction to the System Vendor training
  - Contract Compliance Reporting Vendor Training

Classes are offered on different days of the week and at different times. If the upcoming classes do not fit your schedule, look at the classes offered on a later date. The schedule is updated throughout the year. Select "View" to see more details on a training class and to RSVP. (Images on next page)





## Method 2:

- 1. Go to the B2G website: <a href="https://lawa.diversitycompliance.com/?TN=lawa">https://lawa.diversitycompliance.com/?TN=lawa</a> and login.
- 2. Select the "Help & Support >>" option on the left side of the screen.



3. Select "Training Classes" from the options that appear.



- **4.** There are 2 recommended training classes:
  - Introduction to the System Vendor training
  - Contract Compliance Reporting Vendor Training

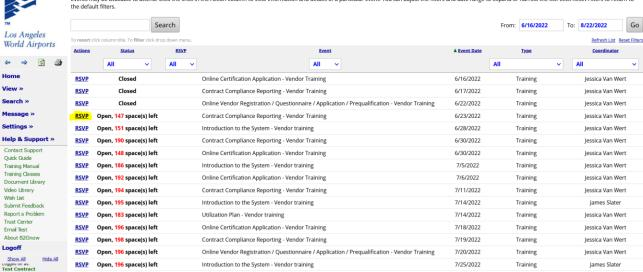
Classes are offered on different days of the week and at different times. If the upcoming classes do not fit your schedule, look at the classes offered on a later date. The schedule is updated throughout the year. Select "RSVP" to see more details on a training class and to RSVP. (Images on next page)

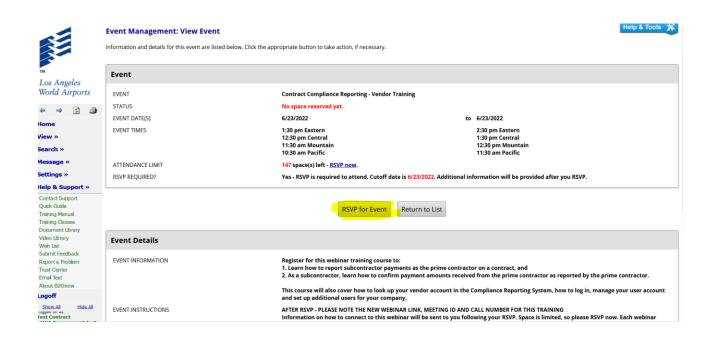




#### **Transactions: Events & Training Classes**

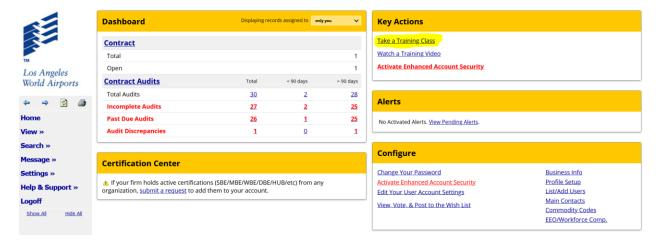
Events may be available to attend. Click the links in the Action column to view information and details of a particular event. You can adjust the filters and date range to expand or narrow the list. Click Reset Filters to return to





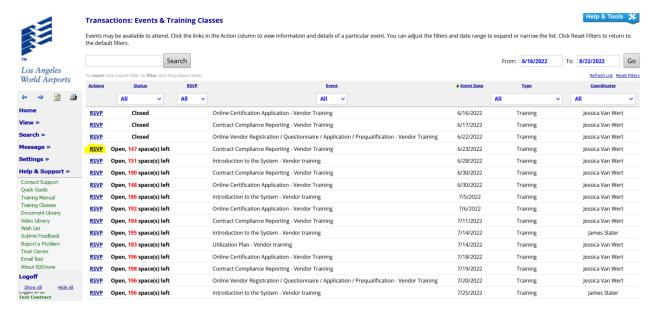
## Method 3:

- 1. Go to the B2G website: https://lawa.diversitycompliance.com/?TN=lawa and login.
- **2.** In the top right corner of the homepage, there is a section called "Key Actions". Select "Take a Training Class".



- **3.** There are 2 recommended training classes:
  - Introduction to the System Vendor training
  - Contract Compliance Reporting Vendor Training

Classes are offered on different days of the week and at different times. If the upcoming classes do not fit your schedule, look at the classes offered on a later date. The schedule is updated throughout the year. Select "RSVP" to see more details on a training class and to RSVP. (Images on next page)





View » Search » Message »

Settings »

Help & Support »

Contact Support
Quick Guide
Training Manual
Training Classes
Document Library
Video Library
Wish List
Submit Feedback
Report a Problem
Trust Center
Ernal Test
About B2Gnow

Logoff Show All Hide All oygen on as.

### **Event Management: View Event**

Help & Tools 💥

Information and details for this event are listed below. Click the appropriate button to take action, if necessary.



RSVP for Event Return to List

Event Details	
EVENT INFORMATION	Register for this webinar training course to:  1. Learn how to report subcontractor payments as the prime contractor on a contract, and  2. As a subcontractor, learn how to confirm payment amounts received from the prime contractor as reported by the prime contractor.
	This course will also cover how to look up your vendor account in the Compliance Reporting System, how to log in, manage your user account and set up additional users for your company.
EVENT INSTRUCTIONS	AFTER RSVP - PLEASE NOTE THE NEW WEBINAR LINK, MEETING ID AND CALL NUMBER FOR THIS TRAINING Information on how to connect to this webinar will be sent to you following your RSVP. Space is limited, so please RSVP now. Each webinar